



रोल नं.

Roll No.



प्रश्न-पत्र कोड 58/4/3 Q.P. Code

परीक्षार्थी प्रश्न-पत्र कोड को उत्तर-पुस्तिका के मुख-पृष्ठ पर अवश्य लिखें । Candidates must write the Q.P. Code on the title page of the answer-book.

- कृपया जाँच कर लें कि इस प्रश्न-पत्र में मुद्रित पृष्ठ 11 हैं ।
- प्रश्न-पत्र में दाहिने हाथ की ओर दिए गए प्रश्न-पत्र कोड को परीक्षार्थी उत्तर-पुस्तिका के मुख-पृष्ठ पर लिखें ।
- कृपया जाँच कर लें कि इस प्रश्न-पत्र में 13 प्रश्न हैं।
- कृपया प्रश्न का उत्तर लिखना शुरू करने से पहले, उत्तर-पुस्तिका में प्रश्न का क्रमांक अवश्य लिखें।
- इस प्रश्न-पत्र को पढ़ने के लिए 15 मिनट का समय दिया गया है । प्रश्न-पत्र का वितरण पूर्वाह्न में 10.15 बजे किया जाएगा । 10.15 बजे से 10.30 बजे तक छात्र केवल प्रश्न-पत्र को पढ़ेंगे और इस अवधि के दौरान वे उत्तर-पुस्तिका पर कोई उत्तर नहीं लिखेंगे ।
- Please check that this question paper contains **11** printed pages.
- Q.P. Code given on the right hand side of the question paper should be written on the title page of the answer-book by the candidate.
- Please check that this question paper contains 13 questions.
- Please write down the serial number of the question in the answer-book before attempting it.
- 15 minute time has been allotted to read this question paper. The question paper will be distributed at 10.15 a.m. From 10.15 a.m. to 10.30 a.m., the students will read the question paper only and will not write any answer on the answer-book during this period.

अर्थशास्त्र ECONOMICS



सामान्य निर्देशः

निम्नलिखित निर्देशों को बहुत सावधानी से पढ़िए और उनका सख़्ती से पालन कीजिए :

- (i) इस प्रश्न-पत्र में कुल 13 प्रश्न हैं ।
- (ii) सभी प्रश्न अनिवार्य हैं । प्रत्येक प्रश्न के समक्ष अंक अंकित किए गए हैं ।
- (iii) इस प्रश्न-पत्र में 2 अंकों के 5 प्रश्न, 3 अंकों के 5 प्रश्न तथा 5 अंकों के 3 प्रश्न हैं ।
- (iv) 2 अंकों वाले प्रश्न लघु-उत्तरीय प्रश्न हैं तथा इनके उत्तर 30 50 शब्दों (प्रत्येक) में दीजिए।
- (v) **3** अंकों वाले प्रश्न भी लघु-उत्तरीय प्रश्न हैं तथा इनके उत्तर **50 80** शब्दों (प्रत्येक) में दीजिए ।
- (vi) 5 अंकों वाले प्रश्न दीर्घ-उत्तरीय प्रश्न हैं तथा इनके उत्तर 80 120 शब्दों (प्रत्येक) में दीजिए ।
- (vii) प्रश्न-पत्र में कोई समग्र विकल्प नहीं है। हालाँकि, कुछ प्रश्नों में आंतरिक विकल्प प्रदान किए गए हैं। परीक्षार्थी ऐसे प्रश्नों में से केवल एक प्रश्न का ही उत्तर दें।
- (viii) इस प्रश्न-पत्र में केस/स्रोत आधारित प्रश्न भी है ।
- (क) यदि वर्तमान मूल्यों पर सकल घरेलू उत्पाद ₹ 6,600 करोड़ है तथा GDP अवस्फीतिक (deflator) 110 है, तो वास्तविक सकल घरेलू उत्पाद की गणना कीजिए।

अथवा

- (ख) मान्य कारणों द्वारा, निम्नलिखित को स्टॉक व प्रवाह चरों में वर्गीकृत कीजिए : 2
 - (i) 31 मार्च, 2021 पर अनबिके माल (Inventories) का मूल्य
 - (ii) वर्ष 2020 21 के दौरान शुद्ध निवेश
- (क) यदि किसी अर्थव्यवस्था में नियोजित बचत, नियोजित निवेश से अधिक है, तो इसका उत्पादन व रोज़गार पर पड़ने वाले संभावित प्रभाव का उल्लेख कीजिए ।

अथवा

- (ख) यदि किसी अर्थव्यवस्था में नियोजित बचत, नियोजित निवेश से कम है, तो इसका
 उत्पादन व रोज़गार पर पड़ने वाले संभावित प्रभाव का उल्लेख कीजिए ।
- "भारत में आर्थिक विकास पर्यावरणीय समस्याओं की उत्पत्ति के साथ हुआ है।"
 क्या आप दिए गए कथन से सहमत हैं ? अपने उत्तर का मान्य तर्कों द्वारा समर्थन कीजिए।

2

Get More Learning Materials Here : 📕

58/4/3

🕀 www.studentbro.in

2

2

General Instructions :

 $Read\ the\ following\ instructions\ very\ carefully\ and\ strictly\ follow\ them$:

- (i) This question paper contains **13** questions.
- (ii) All questions are compulsory. Marks are indicated against each question.
- (iii) This question paper contains 5 questions of 2 marks each, 5 questions of 3 marks each and 3 questions of 5 marks each.
- (iv) 2 marks questions are Short Answer Type Questions and are to be answered in 30 50 words each.
- (v) **3** marks questions are also Short Answer Type Questions and are to be answered in **50 80** words each.
- (vi) **5** marks questions are Long Answer Type Questions and are to be answered in **80 120** words each.
- (vii) There is no overall choice in the question paper. However, internal choices have been provided in few questions. The candidates need to attempt only one question from such questions.
- (viii) This question paper contains Case/Source Based Question also.
- (a) If the Gross Domestic Product at current prices is ₹ 6,600 crore and GDP deflator is 110, calculate the Real Gross Domestic Product.

OR

- (b) Giving valid reasons, classify the following into stock and flow variables :
 - (i) Value of Inventories as on 31st March, 2021
 - (ii) Net Investments during the year 2020 21
- 2. (a) If planned savings exceed planned investments in an economy, state its likely impact on output and employment.

OR

- (b) If planned savings fall short of planned investments in an economy, state its likely impact on output and employment.
- **3.** "Economic development in India has been accompanied by environmental concerns."

Do you agree with the given statement ? Give valid reasons in support of your answer.

58/4/3



CLICK HERE

>>>



2

2

2

2

2

P.T.O.

 (क) यह दिया गया है कि एक काल्पनिक अर्थव्यवस्था का उपभोग फलन, C = 100 + 0.8 Y है, जहाँ C = उपभोग तथा Y = आय । गणना कीजिए :

- (i) सीमांत बचत प्रवृत्ति (MPS) का मूल्य
- (ii) लाभ-अलाभ बिन्दु (Break-Even Point) पर आय का स्तर

अथवा

- (ख) S = 60 + 0.1 Y, बचत फलन है, जहाँ S = बचत व Y = राष्ट्रीय आय तथा अर्थव्यवस्था में निवेश व्यय (I) = ₹ 4,000 करोड़ है ।
 आय के संतुलन स्तर (Equilibrium level) की गणना कीजिए ।
- **5.** निम्नलिखित का अर्थ बताइए :
 - (i) वैश्विक रुग्णता भार
 - (ii) मृत्यु दर
- "1970 के दशक के अंत में, भारत की अपेक्षा चीन की जनसंख्या में तेजी से गिरावट आयी थी।" इस परिस्थिति के कारण व प्रभाव को स्पष्ट कीजिए।

- (क) आय के चक्रीय (वर्तुल) प्रवाह के विभिन्न चरणों की संक्षेप में व्याख्या कीजिए । 3
 अथवा
 - (ख) यदि किसी अर्थव्यवस्था में, वास्तविक सकल घरेलू उत्पाद (Real GDP)
 ₹ 300 करोड़ व मूल्य सूचकांक (आधार = 100) 110 है, तो मौद्रिक सकल घरेलू उत्पाद (Nominal GDP) की गणना कीजिए ।
- 9. यह मानते हुए कि, निवेश में परिवर्तन (△I) = ₹ 4,000 करोड़ तथा सीमांत उपभोग प्रवृत्ति
 (MPC) = 0.5 है, निवेश गुणक (K) की कार्य प्रक्रिया की संक्षेप में विवेचना कीजिए ।
- 10. "औपचारिक क्षेत्र के 30 मिलियन श्रमिकों में से मात्र 21% (लगभग) नियमित वेतनभोगी रोज़गार में महिलाएँ नियुक्त हैं।" व्याख्या कीजिए।

58/4/3

Get More Learning Materials Here : 📕

CLICK HERE

≫

🕀 www.studentbro.in

3

3

3

3

2

2

- 4. (a) You are given the consumption function of an imaginary economy, C = 100 + 0.8 Y, where C = Consumption and Y = Income. Calculate :
 - (i) The value of Marginal Propensity to Save (MPS)
 - (ii) The level of income at Break-Even Point

OR

(b) S = -60 + 0.1 Y is the saving function, where S is Saving and Y is National Income and Investment Expenditure (I) is ₹ 4,000 crore in an economy.

Calculate the Equilibrium level of Income.

- **5.** State the meaning of the following :
 - (i) Global burden of disease
 - (ii) Mortality Rate
- **6.** "In the late 1970s, China's population growth rate had sharply declined as compared to India."

Elucidate the reason and impact of this situation.

- 7. Explain the concept of 'Dual Pricing' adopted by China.
- **8.** (a) Briefly explain the different phases of circular flow of income.

OR


- (b) In an economy, if the Real Gross Domestic Product (GDP) is
 ₹ 300 crore and Price Index (with base = 100) is 110, calculate the Nominal Gross Domestic Product.
- 9. Discuss briefly the working process of investment multiplier (K), assuming that Change in Investment (ΔI) is ₹ 4,000 crore and Marginal Propensity to Consume (MPC) is 0.5.
- 10. "Out of 30 million formal sector workers, only about 21% are women found in regular salaried employment." Elucidate.

58/4/3

Get More Learning Materials Here : 📕

CLICK HERE

>>



2

2

3

3

3

2

3

3

3

P.T.O.

निम्नलिखित आँकड़ों से दर्शाइए कि राष्ट्रीय आय, आय विधि व व्यय विधि दोनों से (क) 11. समान होती है :

क्रम संख्या	मदें	राशि (₹ करोड़ में)
(i)	शुद्ध निर्यात	(-) 60
(ii)	शुद्ध अप्रत्यक्ष कर	150
(iii)	प्रचालन अधिशेष	740
(iv)	कर्मचारियों का पारिश्रमिक	1,400
(v)	विदेशों से प्राप्त शुद्ध साधन आय	40
(vi)	स्व-नियोजितों की मिश्रित आय	1,000
(vii)	शुद्ध घरेलू स्थायी पूँजी निर्माण	500
(viii)	स्टॉक में परिवर्तन	(-) 100
(ix)	मूल्यहास	100
(x)	निजी अंतिम उपभोग व्यय	2,000
(xi)	सरकारी अंतिम उपभोग व्यय	1,000

अथवा

निम्नलिखित आँकड़ों से प्रचालन अधिशेष की गणना कीजिए : (ख) (i)

	4	-	1	
	2	/	,	
1				

 $\boldsymbol{3}$

5

5

क्रम संख्या	मदें	राशि (₹ करोड़ में)
(i)	कर्मचारियों का पारिश्रमिक	300
(ii)	अप्रत्यक्ष कर	200
(iii)	स्थायी पूँजी का उपभोग	100
(iv)	उपदान	50
(v)	साधन लागत पर सकल घरेलू उत्पाद (GDP _{fc})	650

- विदेशों से प्राप्त शुद्ध साधन आय के तीन मुख्य घटकों का संक्षेप में उल्लेख (ii) व चर्चा कीजिए।
- अधिमाँग की अवधारणा की व्याख्या कीजिए । अधिमाँग की स्थिति को सही करने में सरकारी 12. व्यय नीति किस प्रकार सहायक हो सकती है ?

6

58/4/3

Get More Learning Materials Here : 📕



≫

S. No.	Items	Amount (in ₹ crore)
(i)	Net Exports	(-) 60
(ii)	Net Indirect Taxes	150
(iii)	Operating Surplus	740
(iv)	Compensation of Employees	1,400
(v)	Net Factor Income from Abroad	40
(vi)	Mixed Income of Self-Employed	1,000
(vii)	Net Domestic Fixed Capital Formation	500
(viii)	Change in Stock	(-) 100
(ix)	Depreciation	100
(x)	Private Final Consumption Expenditure	2,000
(xi)	Government Final Consumption Expenditure	1,000

11. (a) From the following data, show that the National Income will be same from both Income Method and Expenditure Method :

OR

- (b) Calculate the operating surplus from the following data : (i) S. Amount Items $(in \notin crore)$ No. (i) **Compensation of Employees** 300 (ii) **Indirect Taxes** 200**Consumption of Fixed Capital** (iii) 100 (iv)**Subsidies** 50 Gross Domestic Product at Factor Cost (v) 650 (GDP_{fc})
 - (ii) State and discuss briefly the three main components of Net Factor Income from Abroad.
- **12.** Explain the concept of excess demand. How can government spending policy be helpful in correcting the situation of excess demand ?

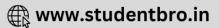
7

5

P.T.O.

3

58/4/3



2

केस/स्रोत आधारित प्रश्न

निम्नलिखित गद्य को ध्यानपूर्वक पढ़िए । दिए गए गद्य व सामान्य विवेक के आधार पर प्रश्न संख्या 13 (क) व 13 (ख) के उत्तर दीजिए :

जर्मनी के सहयोग से विकसित नीति आयोग सूचकांक, 77 सतत विकास लक्ष्य संकेतकों (SDG indicators) पर 56 शहरी क्षेत्रों को रैंक करता है । सतत विकास लक्ष्यों (SDGs) के स्थानीयकरण की यात्रा में तथा सभी स्तरों पर SDGs की प्रगति निगरानी प्रणाली स्थापित करने के लिए नीति आयोग ने 2021 – 22 में SDG शहरी सूचकांक व डैशबोर्ड विकसित किया है ।

यह सूचकांक विभिन्न शहरों के स्तर पर SDG स्थानीयकरण तथा संस्थान की निगरानी को सुदृढ़ करेगा । नीति आयोग के अनुसार, यह सूचकांक आँकड़ों की निगरानी तथा रिपोर्टिंग प्रणालियों की खूबियों व कमियों पर प्रकाश डालता है । इस सूचकांक में प्रयुक्त उपकरण एक ऐसे पारिस्थितिक तंत्र का निर्माण करेंगे जिसमें सभी हितधारकों को आँकड़ों के आधार पर निर्णय लेने व लागू करने में सहायता मिलेगी ।

नीति आयोग का मानना है कि भारत में विकास के भविष्य की रूपरेखा तैयार करने में हमारे शहरों व शहरी क्षेत्रों की बढ़ती प्रमुखता के मद्देनज़र यह परिवर्तन काफी आवश्यक है । इस सूचकांक में सम्मिलित 56 शहरी क्षेत्रों में से 44 शहर एक मिलियन से अधिक आबादी वाले शहर हैं ।

नीति आयोग के अनुसार प्रत्येक SDG के लिए शहरी क्षेत्रों को 0 – 100 के पैमाने पर मापा गया है। सौ के स्तर का अर्थ है कि चयनित क्षेत्रों ने 2030 के निर्धारित लक्ष्यों की प्राप्ति कर ली है। शून्य के स्कोर का अर्थ है कि चयनित शहरी क्षेत्र सर्वोत्तम स्तर प्राप्त करने से सबसे दूर है। 0 – 49 के स्कोर प्राप्त करने वाले शहरों को आकांक्षी स्तर के रूप में रखा गया है, 50 – 64 वाले शहरों को परफोर्मर कहा गया है, 66 – 99 शहरों को फ्रंट-रनर व 100 स्कोर वाले शहरों को अचीवर्स कहा गया है।

स्रोत : The Economic Times; November 23, 2021 (Modified)



Case/Source Based Question

Read the following text carefully. Answer questions number **13** (**a**) and **13** (**b**) on the basis of the given text and common understanding :

The NITI Aayog Index developed in collaboration with German cooperation, ranks 56 urban areas on 77 Sustainable Developmental Goals (SDGs) indicators. In its journey of localization of the Sustainable Development Goals (SDGs) and creating SDG's progress monitoring system at all levels, the NITI Aayog has developed the SDG Urban Index and Dashboard in 2021 - 22.

The index will strengthen SDG localization and institute monitoring at the various cities level. According to the NITI Aayog, this index highlights the strengths and gaps of data monitoring and reporting systems. The tools used in the index will contribute to the creation of an ecological system in which all stakeholders will be equipped to adopt and implement data-driven decision-making.

The NITI Aayog is of the view that this transformative change is quite essential, given the increasing prominence of our cities and urban areas in charting the future of development in India. Out of 56 urban areas ranked in the index, 44 are with population above one million.

As per the NITI Aayog, for each SDG the urban areas are ranked on the scale of 0 - 100. A score of 100 implies that the urban area has achieved the targets set for 2030. A zero score implies that it is the farthest from achieving the target among the selected urban areas. The areas with score between 0 and 49 have been ranked as aspirants, those with 50 - 64 are termed as performers, 66 - 99 are called front-runners and ones with perfect score are called achievers.

Source : The Economic Times; November 23, 2021 (Modified)



(क) सतत विकास प्राप्त करने में नीति आयोग सूचकांक द्वारा शामिल किन्हीं दो चरणों की
 व्याख्या कीजिए ।

(ख) "शहरी क्षेत्रों को 0 – 100 के पैमाने पर मापा जाएगा ।"
 नीति आयोग द्वारा अपनाई गई रैंकिंग प्रणाली की व्याख्या कीजिए ।

2

- **13.** (a) Outline any two steps involved by the NITI Aayog index in attaining sustainable development.
 - (b) "Urban areas are ranked on the scale of 0 100."
 Elucidate the ranking system adopted by the NITI Aayog.

2

 $\boldsymbol{3}$



Strictly Confidential: (For Internal and Restricted use only) Senior Secondary School Term II Examination, 2022 Marking Scheme – ECONOMICS (SUBJECT CODE – 030) (PAPER CODE – 58/4/3)

General Instructions: -

- 1. You are aware that evaluation is the most important process in the actual and correct assessment of the candidates. A small mistake in evaluation may lead to serious problems which may affect the future of the candidates, education system and teaching profession. To avoid mistakes, it is requested that before starting evaluation, you must read and understand the spot evaluation guidelines carefully.
- 2. "Evaluation policy is a confidential policy as it is related to the confidentiality of the examinations conducted, Evaluation done and several other aspects. Its' leakage to public in any manner could lead to derailment of the examination system and affect the life and future of millions of candidates. Sharing this policy/document to anyone, publishing in any magazine and printing in News Paper/Website etc may invite action under IPC."
- 3. Evaluation is to be done as per instructions provided in the Marking Scheme. It should not be done according to one's own interpretation or any other consideration. Marking Scheme should be strictly adhered to and religiously followed. However, while evaluating, answers which are based on latest information or knowledge and/or are innovative, they may be assessed for their correctness otherwise and marks be awarded to them. In class-XII, while evaluating two competency based questions, please try to understand given answer and even if reply is not from marking scheme but correct competency is enumerated by the candidate, marks should be awarded.
- 4. The Head-Examiner must go through the first five answer books evaluated by each evaluator on the first day, to ensure that evaluation has been carried out as per the instructions given in the Marking Scheme. The remaining answer books meant for evaluation shall be given only after ensuring that there is no significant variation in the marking of individual evaluators.
- 5. Evaluators will mark($\sqrt{}$) wherever answer is correct. For wrong answer 'X' be marked. Evaluators will not put right kind of mark while evaluating which gives an impression that answer is correct and no marks are awarded. This is most common mistake which evaluators are committing.
- 6. If a question has parts, please award marks on the right-hand side for each part. Marks awarded for different parts of the question should then be totaled up and written in the left-hand margin and encircled. This may be followed strictly.
- 7. If a question does not have any parts, marks must be awarded in the left-hand margin and encircled. This may also be followed strictly.
- 8. If a student has attempted an extra question, answer of the question deserving more marks should be retained and the other answer scored out.
- 9. No marks to be deducted for the cumulative effect of an error. It should be penalized only once.

XII_113_030_58/4/3_Economics # Page-1

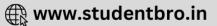
Get More Learning Materials Here : 📕





- 10. A full scale of marks <u>40</u> (example 0-40 marks as given in Question Paper) has to be used. Please do not hesitate to award full marks if the answer deserves it.
- 11. Every examiner has to necessarily do evaluation work for full working hours i.e. 8 hours every day and evaluate 30 answer books per day in main subjects and 35 answer books per day in other subjects (Details are given in Spot Guidelines). This is in view of the reduced syllabus and number of questions in question paper.
- 12. Ensure that you do not make the following common types of errors committed by the Examiner in the past:-
 - Leaving answer or part thereof unassessed in an answer book.
 - Giving more marks for an answer than assigned to it.
 - Wrong totaling of marks awarded on a reply.
 - Wrong transfer of marks from the inside pages of the answer book to the title page.
 - Wrong question wise totaling on the title page.
 - Wrong totaling of marks of the two columns on the title page.
 - Wrong grand total.
 - Marks in words and figures not tallying.
 - Wrong transfer of marks from the answer book to online award list.
 - Answers marked as correct, but marks not awarded. (Ensure that the right tick mark is correctly and clearly indicated. It should merely be a line. Same is with the X for incorrect answer.)
 - Half or a part of answer marked correct and the rest as wrong, but no marks awarded.
- 13. While evaluating the answer books if the answer is found to be totally incorrect, it should be marked as cross (X) and awarded zero (0)Marks.
- 14. Any unassessed portion, non-carrying over of marks to the title page, or totaling error detected by the candidate shall damage the prestige of all the personnel engaged in the evaluation work as also of the Board. Hence, in order to uphold the prestige of all concerned, it is again reiterated that the instructions be followed meticulously and judiciously.
- 15. The Examiners should acquaint themselves with the guidelines given in the Guidelines for spot Evaluation before starting the actual evaluation.
- 16. Every Examiner shall also ensure that all the answers are evaluated, marks carried over to the title page, correctly totaled and written in figures and words.
- 17. The Board permits candidates to obtain photocopy of the Answer Book on request in an RTI application and also separately as a part of the re-evaluation process on payment of the processing charges.





MARKING SCHEME Senior Secondary School Examination TERM–II, 2022

ECONOMICS (Subject Code-030)

[Paper Code : 58/4/3]

Maximum Marks: 40

Q. No.	EXPECTED ANSWER / VALUE POINTS	Marks
1.	(a) If the Gross Domestic Product at current prices is ₹ 6,600 crore and GDP deflator is 110, calculate the Real Gross Domestic Product.	
	(a) Given;	
	GDP at current prices (Nominal GDP) = ₹ 6,600 crore	
	GDP deflator = 110	
	$\therefore \text{ Real GDP } = \frac{\text{Nomial GDP}}{\text{GDP deflator}} \times 100$	1
	$=\frac{6,600}{110}\times 100$	1⁄2
	= ₹ 6,000 crore	1⁄2
		2
	OR	
	(b) Giving valid reasons, classify the following into stock and flow variables:	
	(i) Value of inventories as on 31 st March, 2021	
	(ii) Net Investments during the year 2020-21	
	(b) (i) Value of inventory as on 31^{st} March, 2021 is a stock variable, as it is measured at a particular point of time.	1
	(<i>ii</i>) Net Investments during the year 2020-21 is a flow variable, as it is measured over a period of time.	
		2
2.	a) If planned savings exceed planned investments in an economy, state its likely impact on output and employment.	
	When planned savings exceeds planned investments it means households are planning to consume less than what the firms expected. As a result, planned inventory would rise above the desired level. To manage the inventories at the desired level, producers may contract production, reducing the employment and income level. (to be marked as whole)	2
	OR	
	b) If planned savings fall short of planned investments in an economy, state its likely impact on output and employment.	
	When planned savings are less than the planned investments it means households are planning to consume more than what the firms expected. As a result, planned inventory would fall below the desired level. To bring back the	2

XII_113_030_58/4/3_Economics # Page-**3**

Get More Learning Materials Here : 🗾

CLICK HERE



	(to be marked as whole)	
3.	"Economic development in India has been accompanied by environmental concerns."	
	Do you agree with the given statement? Give valid reasons in support of	
	your answer.	
	• The pressure on natural resources is increasing along with deforestation and wildlife extinction.	
	• Rapidly rising Industrial sector is leading to air pollution, water	
	contamination, soil erosion etc.	
	(any other relevant point/reason/argument should be awarded marks accordingly)	
4.	a) You are given the consumption function of an imaginary economy, C = 100 + 0.8Y, where $C = Consumption and Y = Income$.	
	Calculate:	
	 (i) The value of Marginal Propensity to Save (MPS) (ii) The level of income at Break-Even Point 	
	(<i>i</i>) Given, $C = 100 + 0.8Y$	
	We know that, $MPC + MPS = 1$	
	MPS = 1 - MPC	
	MPS = 1 - 0.8 = 0.2	
	(<i>ii</i>) As we know, at break-even point; $Y = C$	
	$\mathbf{Y} = 100 + 0.8\mathbf{Y}$	
	0.2 Y = 100 Y= ₹ 500	
	OR	
	b) $S = -60 + 0.1$ Y is the saving function, where S is Saving and Y is National Income and Investment Expenditure (I) is \gtrless 4,000 crore in an economy.	
	Calculate the Equilibrium level of Income.	
	(b) Given, $S = -60 + 0.1Y$	
	I = ₹ 4,000 crores	
	We know that, at equilibrium; $S = I$	
	-60 + 0.1Y = 4,000	
	$0 \cdot 1 Y = 4,060$	
	$Y = \frac{4,060}{0.1} \Longrightarrow \gtrless 40,600 \text{ crores}$	

CLICK HERE (»



	(i) Clobal Burden of Disease (GBD) is an indicator of the number of people	1
	(i) Global Burden of Disease (GBD) is an indicator of the number of people dying prematurely due to a particular disease, as well as the number of years spent by them in a state of 'disability' owing to the disease.	1
	(ii) Mortality Rate is defined as the number of deaths per thousand people in a year.	1
		2
6.	"In the late 1970s China's population growth rate had sharply declined as	
	compared to India." Elucidate the reason and impact of this situation. A sharp decline in population growth rate in China as compared to India in late 1970's was mainly due to implementation of 'one child policy'. As a result, China has witnessed a decline in the growth rate of population.	
	Consequently, the proportion of elderly people has risen in comparison to younger ones.	3
	(any other relevant point/reason/argument should be awarded marks accordingly) (to be marked as a whole)	_
7.	Explain the concept of 'Dual Pricing' adopted by China.	
	Dual pricing means fixing the prices in two ways, i.e., farmers and industrial units were required to buy and sell fixed quantities of inputs and outputs on the basis of prices fixed by the government all rest were purchase and sell at market prices.	3
	(to be marked as a whole)	
8.	a) Briefly explain the different phases of circular flow of income.	
	Three phases of circular flow of Income:	
	Firms hire factor services from the households (owner of factor services).Households receive factor income for rendering their services to the	1
	 firms. Households spend factor income earned on purchase of final goods and services produced by firms, thereby completing the circular flow. 	1 1
		3
		5
	OR	5
	OR b) In an economy, if the Real Gross Domestic Product (GDP) is ₹ 300 crore and Price Index (with base = 100) is 110, calculate the Nominal Gross Domestic Product.	,
	b) In an economy, if the Real Gross Domestic Product (GDP) is ₹ 300 crore and Price Index (with base = 100) is 110, calculate the Nominal Gross Domestic Product. Real GDP = Nominal GDP ×100	
	b) In an economy, if the Real Gross Domestic Product (GDP) is ₹ 300 crore and Price Index (with base = 100) is 110, calculate the Nominal Gross Domestic Product. Real GDP = $\frac{\text{Nominal GDP}}{\text{Price Index}} \times 100$	1
	b) In an economy, if the Real Gross Domestic Product (GDP) is ₹ 300 crore and Price Index (with base = 100) is 110, calculate the Nominal Gross Domestic Product. Real GDP = $\frac{\text{Nominal GDP}}{\text{Price Index}} \times 100$ $300 = \frac{\text{Nominal GDP}}{110} \times 100$	
	b) In an economy, if the Real Gross Domestic Product (GDP) is ₹ 300 crore and Price Index (with base = 100) is 110, calculate the Nominal Gross Domestic Product. Real GDP = $\frac{\text{Nominal GDP}}{\text{Price Index}} \times 100$	1
	b) In an economy, if the Real Gross Domestic Product (GDP) is ₹ 300 crore and Price Index (with base = 100) is 110, calculate the Nominal Gross Domestic Product. Real GDP = $\frac{\text{Nominal GDP}}{\text{Price Index}} \times 100$ $300 = \frac{\text{Nominal GDP}}{110} \times 100$	1

Get More Learning Materials Here : 💻

9.	assumin	briefly the ward of the briefly the ward of the briefly the consumption of the briefly to consumpting to consumption of the briefly to consumption of the br	ige in Invest	tment (ΔI) i		iplier (K), ore and Mar	ginal	
	The wor income'	-	tiplier is bas	sed on the fa	act 'one's ex	penditure is	other's	1⁄2
	Given, th Consum		n investment	t is ₹ 4,000 c	rores and Ma	arginal Proper	nsity to	
		Rounds	ΔI	ΔY	ΔC	ΔS		
		1	4000	4000	2000	2000		
		2		2000	→ 1000	1000		
		3		1000	5 00	500	-	11⁄2
						_		
		Total	4000	8000	4000	4000		
		ve table shov ncrease of ₹ 8		crease in inve	estment of ₹	4,000 crores 1	eads to	1
	Working given) $K = \frac{1}{1-\frac{1}{4}}$ $K = \frac{\Delta Y}{4,00}$	g Note: $\frac{1}{-MPC} = \frac{1}{1-0}$ $\frac{Y}{I}$	(marks	not to be d		be awarded r vorking note		
								3
10.	found in	n regular sal	aried emplo			t 21% are v	vomen	
		o million foi regular salai			· •	out 21% are v g reasons:	women	
	found in (<i>i</i>) L	regular salar ack of mobil	ried employi lity among v	ment because women due to	e of followin o social const	g reasons:	women	
	found in (i) L (ii) R	regular salar Lack of mobil Regular salari	ried employn lity among v ed employm	ment because vomen due to nent requires	e of followin o social const job skills.	g reasons:	women 3	
	found in (i) L (ii) R (iii) L	regular salar Lack of mobil Regular salari Low level of c other releva	ried employn lity among v ed employn education an	ment because vomen due to nent requires nongst wome	e of followin o social const job skills. en. nt should l	g reasons:	3 marks	
11.	found in (i) L (ii) R (iii) L (any c accordin a) From	regular salar Lack of mobil Regular salari Low level of e other releva ngly)	ried employn lity among w ed employm education an nt point/rea ng data, sho	ment because yomen due to nent requires nongst wome ason/argumen ow that the N	e of followin o social const job skills. en. nt should l (to be National Inc	g reasons: traints. De awarded	marks whole)	
11.	found in (i) L (ii) R (iii) L (any c accordin a) From from bo	regular salar Lack of mobil Regular salari Low level of e other releva agly)	ried employn lity among v ed employn education an nt point/rea ng data, sho <u>/lethod and</u>	ment because yomen due to nent requires nongst wome ason/argumen ow that the N	e of followin o social const job skills. en. nt should l (to be National Inc	g reasons: traints. De awarded e marked as a	marks whole) ame	



	(ii) Net Indirect Taxes	150
	(iii) Operating Surplus	740
	(iv) Compensation of Employees	1,400
	(v) Net Factor Income from Abroad	40
	(vi) Mixed Income of Self- Employed	1,000
	(vii) Net Domestic Fixed Capital Formation	500
	(viii) Change in Stock	(-) 100
	(ix) Depreciation	100
	(x) Private Final Consumption Expenditure	2,000
	(xi) Government Final Consumption	1,000
T	Expenditure	
Incom	Method	
	$NNP_{FC} = (iv) + (iii) + (vi) + (v)$	
	= 1,400 + 740 + 1,000 + 40	
	= ₹ 3,180 crores	
-	iture Method	
(i	i) $NNP_{FC} = (x) + (xi) + [(vii + viii)] + (i) + (v) - (ii)$	
	= 2,000 + 1,000 + [500 + (-100)] + (-60) +	40 - 150
	= ₹ 3,230 crores	
	(MARKS ARE TO BE AWARDED EVEN IF THE VALUES O ARE DIFFERENT)	F NATIONAL INCOM
	OR	
b) (i) C	alculate the operating surplus from the following o	lata:
S.No.	Items	Amount
		(in ₹ Crore)
(i)	Compensation of Employees	300
(ii)	Indirect Taxes	200
(iii)	Consumption of Fixed Capital	100
(iv)	Subsidies	50
(v)	Gross Domestic Product at Factor Cost (GDPfc)	650
<i>(i)</i>	Operating surplus = $(v) - (iii) - (i)$	
	= 650 - 100 - 300	
	Operating surplus = ₹ 250 crore	
(ii) Sta	e and discuss briefly the three main components of	f Net Factor
· ·	from Abroad	
(ii) C	omponents of net factor income from abroad are as fo	ollows:
	 Net compensation of employees 	
	1 I V	
	• Net Income from property and entrepreneursh	ip
	 Net Income from property and entrepreneursh Net retained earnings (with value) 	-
		ip lid explanations



12.	Explain the concept of excess demand. How can government spending policy be helpful in correcting the situation of excess demand?	
	Excess demand refers to a situation when aggregate demand exceeds aggregate supply corresponding to full employment level of output in an economy.	2
	To correct excess demand, government should reduce its spending. It leads to fall in the income in the hands of public and consequently the purchasing power reduces. Thus, it will help to correct the situation of excess demand.	3
	(to be marked as a whole)	
13.	Case/ Source Based Question Read the following text carefully. Answer questions number 13 (a) and 13 (b) on the basis of the given text and common understanding: The NITI Aayog Index developed in collaboration with German cooperation, ranks 56 urban areas on 77 Sustainable Development Goals (SDGs) indicators. In its journey of localization of the Sustainable Development Goals (SDGs) and creating SDG's progress monitoring system at all levels, the NITI Aayog has developed the SDG Urban Index and Dashboard in 2021-22. The index will strengthen SDG localisation and institute monitoring at the various cities level. According to the NITI Aayog, this index highlights the strengths and gaps of data monitoring and reporting systems. The tools used in the index will contribute to the creation of an ecological system in which all stakeholders will be equipped to adopt and implement data- driven decision-making. The NITI Aayog is of the view that this transformative change is quite essential, given the increasing prominence of our cities and urban areas in charting the future of development in India. Out of 56 urban areas ranked in the index, 44 are with population above one million. As per the NITI Aayog, for each SDG the urban areas are ranked on the scale of 0-100. A score of 100 implies that the urban area has achieved the targets set for 2030. A zero score implies that it is the farthest from achieving the target among the selected urban areas. The areas with score between 0 and 49 have been ranked as aspirants, those with 50-64 are termed as performers, 66-99 are called front runners and the ones with perfect score are called achievers. Source: The Economic Times; November 3, 2021 (Modified) (a) Outline any two steps involved by the NITI Aayog index in attaining sustainable development. (b) "Urban areas are ranked on the scale of 0-100." Elucidate the ranking system adopted by NITI Aayog	
	 (a) Two steps involved in NITI Aayog index are as follows: (i) Localization of Sustainable Davalanment 	
	(i) Localisation of Sustainable Development(ii) monitoring progress in Sustainable Developmental Goals at all	1
	possible levels	1
	 b) Urban areas are ranked on the scale of 0-100. Ranking system adopted by NITI Aayog is as follows 	1
	(i) The areas with ranking between 0–49 have been ranked, as aspirants.	1

Get More Learning Materials Here : 💻

CLICK HERE



(any	 Those with 50–64 are termed as performers, 66–99 are called front runners. Score of 100 implies the urban area has achieved the target set for 2030. other relevant point/reason/argument should be awarded marks dingly) 	1
		5

* * *

XII_113_030_58/4/3_Economics # Page-9

Get More Learning Materials Here : 💻



